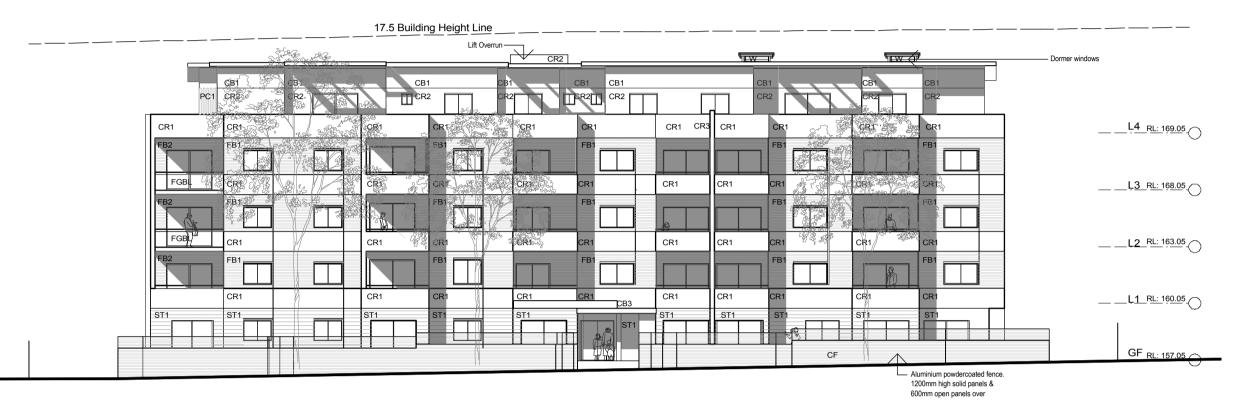


WEST ELEVATION
BLOCK A
Scale: 1:200





04 WEST ELEVATION
BLOCK B
Scale: 1:200



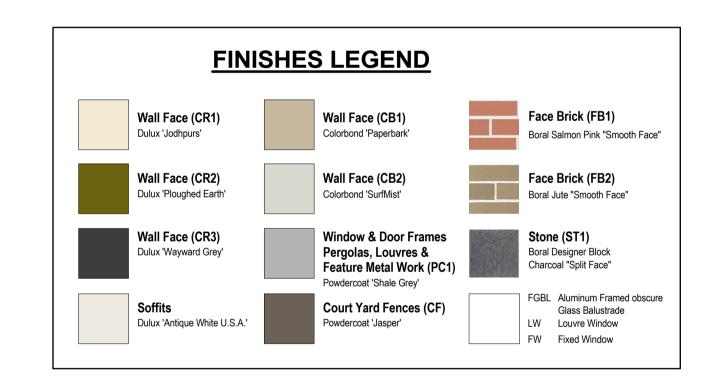


Fig. 17.5 building length live at Domes visitors was Polytock A & B.

17.5 building length live at Domes visitors was Polytock A & B.

17.5 building length live at Domes visitors was Polytock A & B.

17.5 building length live at Domes visitors was Polytock A & B.

17.5 building length live at Domes visitors was Polytock A & B.

17.5 building length live at Domes visitors was Polytock A & B.

17.5 building length live at Domes visitors was Polytock A & B.

17.5 building length live at Domes visitors was Polytock A & B.

18.150.00 On the Polytock

BLOCK A

C 2/7/10 Drawing sheet amended to include Site Elevation: JM B 1/7/10 Sections Amended JM A 29/6/10 For Client Review & Consultant Issue JM rev date revision notes by

Figured dimensions to be taken in preference to scaling. Contractor to verify all dimensions on job before commencing any work or making shop drawings

Copyright remains the property of Playoust Churcher Architects. Reproduction of the whole or part of this document constitutes an infringement of copyright The information, ideas and concepts contained in this document are confidential

For Pre Development Application 2 For consultant co-ordination

For Pre Development Application

Revised Driveway Access from Mona Vale Road JM

For Pre Development Application (Block A,B & C JM

Amended DA submission Amended DA Submission Amended DA Submission Issue for co-ordination Preliminary Issue

Issued for DA Issued for DA

Consultant Issue

Rosedale St Ives
212-216 Mona Vale Road &


5A & 13 Memorial Ave St Ives

Village Building Company

Site Elevations
Block A & B

printed drawn
6/6/2011 KB

DEVELOPMENT APPLICATION



06 NORTH ELEVATION BLOCK A & B

05 SOUTH ELEVATION

BLOCK A & B

BLOCK B